





Oregon State University Extension Service Master Gardener

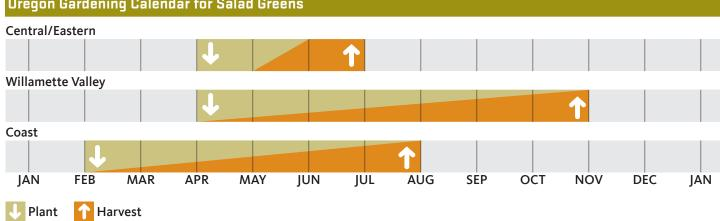
Growing in Oregon Salad Greens

Quick Garden Tips:

- Easy to grow. Matures quickly. Great for early season and replanting throughout the season. Great for beginning gardeners.
- Lettuce grows best in cool temperatures. In hot weather (above 80 degrees F), lettuce plants may send up a flowering stalk. This is known as *bolting*. Once lettuce bolts, it tastes bitter and is not good for eating. If your lettuce bolts, you can collect the seed and plant it next year.
- Prefers well-drained, cool, loose soil. Seed can be saved for 1 year.




Oregon Gardening Calendar for Salad Greens



Season and Location

Spring or fall

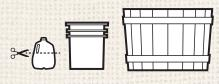


Container Gardening

Leaf lettuce can be grown in a small, medium, or large container.

Plants need about 4" of space around them.

Make sure your container has small holes near the bottom to allow water to drain from the soil. Otherwise, roots may become water-logged.



Key Pests and Diseases Slugs, aphids, damping off (a disease : that affects seedlings)



Recommended Types to Grow

Oak leaf †

Blade

Cocarde

Mascara

Oaky Red Splash

[†]Oak leaf types

winter gardens.

are good for

Red leaf

Merlot New Red Fire Prizehead Red Sails, Red Tide Redina

Green leaf

Grand Rapids Pom Pom Salad Bowl Slobolt



When and How to Harvest

- Harvest well before the plant bolts. Harvest baby lettuce when leaves are small and tender.
- For a few leaves (e.g., for a sandwich), snip a few outer leaves about 1 inch from the base of the plant. Center leaves will keep growing.
- For more lettuce (e.g., for a salad), harvest by pulling the plant up by the roots.

How to Prepare

Cut off roots and wash leaves thoroughly in cold water.

Garden Lettuce Wraps

Preparation Time: 10 minutes

Ingredients

3 cans (5 ounces each) **tuna** in water, drained, or 1 can (15 ounces) **black beans**, drained

1 cup shredded carrot

2 cups diced cucumber

1½ cups **peas**, canned and drained or thawed from frozen

³/₄ cup low-fat Italian salad dressing

10 **large lettuce leaves** (such as leaf, romaine or butter varieties)

Directions

Makes: 10 wraps

- Place drained tuna or beans in a medium bowl. If using tuna, use a fork to break apart chunks.
- **2.** Add carrot, cucumber, peas and salad dressing. Mix well.
- **3.** Spoon salad into lettuce leaves. Fold up lettuce leaves and eat taco style.
- 4. Refrigerate leftovers within 2 hours.

Notes

In place of carrots or cucumber, use any fresh vegetable you have available, such as corn, diced tomatoes or shredded zucchini.

Additional topping ideas include cilantro or other fresh herbs, sunflower seeds, sliced olives or shredded cheese.

Lettuce leaves can be replaced with whole-wheat pocket (pita) bread or a whole-wheat tortilla.

 Serve immediately or make ahead, cover and refrigerate until ready to serve.

This material was funded by USDA's Supplemental Nutrition Assistance Program (SNAP). SNAP provides nutrition assistance to people with low income. SNAP can help you buy nutritious foods for a better diet. To find out more, contact Dregon SafeNet at 211. USDA is an equal opportunity provider and employer. ©2021 Oregon State University Extension Service offers educational programs, activities, and materials without discrimination based on age, color, disability, gender identity or expression, genetic information, marital status, national origin, race, religion, sex, sexual orientation, or veteran's status. Oregon State University Extension Service is an Equal Opportunity Employer.